



## Our first polymer notes



In December 2014, a special edition polymer gold-coloured \$50 note was commissioned to mark the 50<sup>th</sup> Anniversary of the Central Bank of Trinidad and Tobago.

In December 2019, the polymer \$100 note was introduced, replacing the cotton note as part of a major national security exercise.





## The family features of the \$100 note are included in the new suite of polymer notes



- 1. National flag
- 2. Coat of Arms
- 3. Same birds as the cotton notes



- 4. Similar themes as the cotton notes
- 5. Central Bank building
- 6. Similar colours as the cotton notes



## **Phases of introduction**





# **Central Bank of Trinidad & Tobago**

INTRODUCTION OF \$5, \$10 AND \$20 POLYMER NOTES

27 10 2020









## The New Polymer Series

Following the issuance of the \$100 polymer note last December, the Central Bank will be issuing 3 more polymer notes from November 2, 2020.

The new polymer notes provide:

- Improved durability based on polymer substrate.
- Strong security features to protect against forgery.
- More defined tactile features improved access for the visually impaired.



## **POLYMER:** A quick guide to recognising genuine notes

LOOK
TILT
CHECK



## \$5 POLYMER – FRONT AND BACK












## \$5 FEEL





Polymer banknotes feel smoother than paper.

#### Raised Print:

Run your fingers over the text on the front of the note. The text should feel raised against the surface.

#### Tactile Feature:

Run your fingers over the bottom corner of the note to feel raised dots in an "L" shape.



## \$5 LOOK





Hold the note up to the light to reveal the see-through window completely integrated and visible from both sides of the note. The numeral "5" is printed clearly in green inside the window and visible from both sides.



Hidden Numeral:

When you hold the note up to the light you will see the numeral "5" appearing in the green print.



## \$5 CHECK





#### Microtext:

Using a magnifier look for the microtext reading "Trinidad and Tobago 5".

#### **UV** light:

Areas of the note light up in 2 distinctly different colours when viewed under UV light.

# **Comparison between** \$5 Cotton and Polymer Notes







### **Similarities**

#### **Differences**

Bird — Mot Mot	1	Smoother feel than cotton notes
Scene — Market scene	2	Hidden 5 to the base of the notes
Microtext — CBTT 5 /Trinidad and Tobago 5	3	Clear window with the numeral "5" printed inside the window and visible from both sides
UV features are more advanced in polymer notes	4	Polymer notes have a printed security thread as opposed to a physical thread which is woven into the cotton notes
Intaglio print	5	
Tactile features — Tactile bars on cotton notes and raised dots in an "L" shape on the polymer notes	6	



## \$10 POLYMER – FRONT AND BACK











## **\$10 FEEL**





Polymer banknotes feel smoother than paper.

#### Raised Print:

Run your fingers over the text on the front of the note. The text should feel raised against the surface.

#### Tactile Feature:

Run your fingers over the bottom corner of the note to feel raised dots in a "C" shape.



## \$10 LOOK





#### Clear Window:


Hold the note up to the light to reveal the see-through window completely integrated and visible from both sides of the note. The numeral "10" is printed clearly in brown inside the window and visible from both sides.

#### Hidden Numeral:

When you hold the note up to the light you will see the numeral "10" appearing in the dark brown print.



## \$10 CHECK





#### Microtext:

Using a magnifier look for the microtext reading "Trinidad and Tobago 10".

#### **UV** light:

Areas of the note light up in two distinctly different colours when viewed under UV light.

# **Comparison between \$10 Cotton and Polymer Notes**

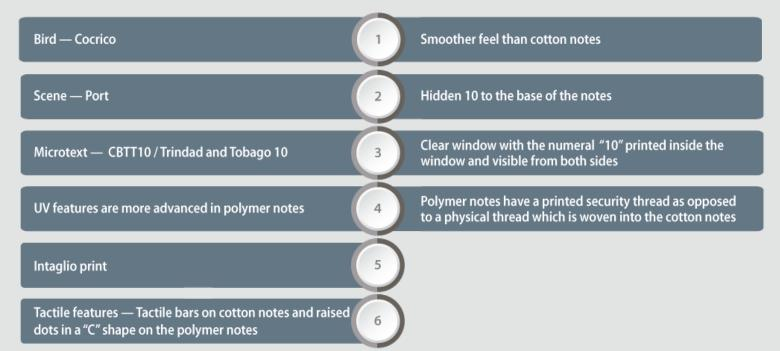






#### **Similarities**

#### **Differences**





## \$20 POLYMER – FRONT AND BACK












## **\$20 FEEL**





Polymer banknotes feel smoother than paper.

#### Raised Print:

Run your fingers over the text on the front of the note. The text should feel raised against the surface.

#### Tactile Feature:

Run your fingers over the bottom corner of the note to feel the raised dots in a "triangle" shape.



## **\$20 LOOK**



#### Clear Window:

Hold the note up to the light to reveal the see-through window completely integrated and visible from both sides of the note. The numeral "20" is printed clearly in white inside the window and visible from both sides.



#### Hidden Numeral:

When you hold the note up to the light you will see the numeral "20" appearing in the purple print.



## \$20 - TILT



## Shimmering Ink:

As you move the note around you will see areas with a shimmering pink/red coloured ink within the bird window and the numeral "20".



## **\$20 CHECK**





#### Microtext:

Using a magnifier look for the microtext reading "Trinidad and Tobago 1".

#### **UV** light:

Areas of the note light up in two distinctly different colours when viewed under UV light.

# **Comparison between** \$20 Cotton and Polymer Notes







#### **Similarities**

### **Differences**

Bird — Humming Bird	1	Smoother feel than cotton notes
Scene — Steel Pans	2	Hidden 20 to the base of the notes
Microtext — CBTT 20 /Trinidad and Tobago 20	3	Clear window with the numeral "20" printed inside the window and visible from both sides
UV features are more advanced in polymer notes	4	Polymer notes have a printed security thread as opposed to a physical thread which is woven into the cotton notes
Intaglio print	5	Second window -Humming bird. Shimmering ink
Tactile features — Tactile bars on cotton notes and raised dots in a "triangle" shape on the polymer notes	6	



#### **LEGAL TENDER STATUS**







From November 2020, the Central Bank will issue the \$5, \$10 and \$20 to commercial banks.

The new polymer notes will co-circulate with the existing paperbased (cotton) notes.

Both the polymer and cotton \$5, \$10 and \$20 notes will be legal tender until at least the end of 2021, when a decision will be taken on demonetisation of the cotton notes.

The Central Bank will provide more *Know Your Money* sessions to familiarise the public with the features of the new notes.

Please feel free to contact the Central Bank via email <a href="mailto:info@central-bank.org.tt">info@central-bank.org.tt</a> or on our Facebook page for further details.



# Thank You

Be safe 😁











